



Family and Community Engagement Office

Board of Education Meeting

March 15, 2012

Integrated Support Services (ISS)
Department



Family and Community Engagement Office

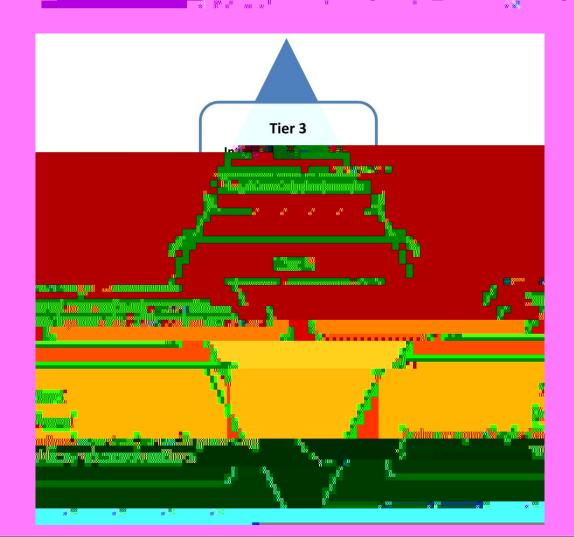
Overview of Tonight's Presentation



History/Healthy Start









Tier I: Universal Interventions



Tier II: Strategic Interventions



Tier III: Intensive Interventions




Expansion to Other Program Areas



TBT/F2 n Connect CenterTBT1 0 0 1 513 41337Tm0 g0 G




The Connect Center



The Connect Center

Process for Providing Services





The Connect Center

Referrals for Support Services by Grade Span			
Grade	#	%	
Pre-K	5	2%	
K-6th	169	53%	
7th-8th	79	25%	
9th-12th	67	21%	
Total	320		

Referrals for Support Services by Race/Ethnicity		
Ethnicity	#	%
Hispanic or Latino		36%
Black or African American		30%
White		19%
Asian		6%
Multi-racial		5%
Other Pacific Islander		1%
American Indian or Alaska Native		2%
Unknown		1%
Total	320	



The Connect Center


Top Reasons for Referrals for Support Services		
Reason	#	
Mental Health/Wellness		
Behavior		
Family Stress		
Academic		
Attendance		
Peer Relationships		
Food/Clothing/Shelter(Basic Needs)		
Financial		
Health Issues (Physical/Dental/Vision)		
Transportation		
Legal		



Health Insurance, Access and Advocacy



Homeless Services



Mental Health Services



Bullying Prevention



Site, District and Systems Level Support





National Data



Integrat<mark>ed Support Services</mark>


SCUSD Data

Carolyn Wenzel and Edward Kemble Elementary Schools, 2011-12





Annual Budget 2011-12



\$1,183,324 \$1,256,426 TOTAL \$3,225,159




Partnerships




Resource Leveraging



History



Goals of BHC Initiative/4 Big Results





Schools in BHC Area

SCUSD BHC Schools

Open Enrollment or Continuation Schools

Charter Schools

Schools on the perimeter



Sagrame stoff its first start to the



Buiharuihae Healthy Communities



Next Steps

- •
- •



Questions?